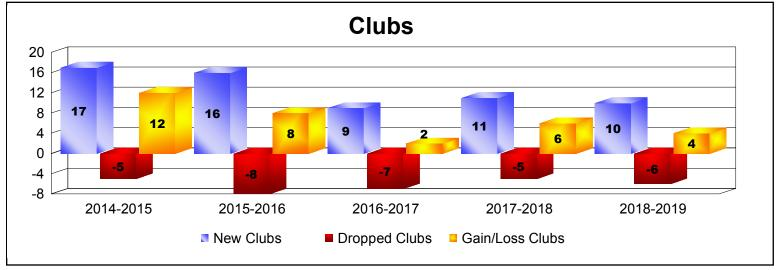
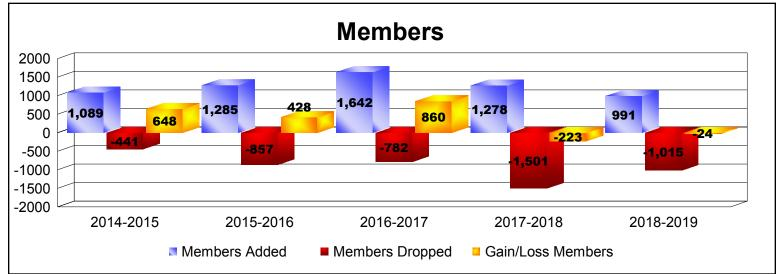
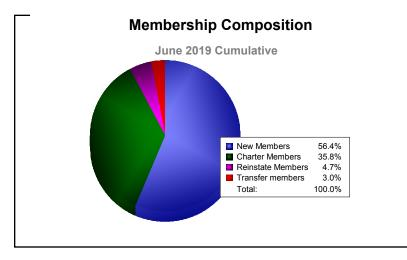
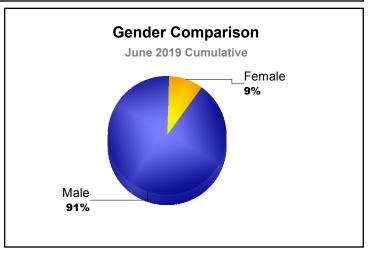
District 324A4 As of June 2019 Cumulative

Year	New Clubs	Dropped Clubs	Gain/ Loss Clubs	New Members	Charter Members	Reinstate Members	Transfer Members	Total Member Added	Total Members Dropped	Gain/ Loss Members
2014-2015	17	-5	12	643	401	38	7	1089	-441	648
2015-2016	16	-8	8	793	475	15	2	1285	-857	428
2016-2017	9	-7	2	1282	257	88	15	1642	-782	860
2017-2018	11	-5	6	814	353	82	29	1278	-1501	-223
2018-2019	10	-6	4	559	355	47	30	991	-1015	-24
Average	13	-6	6	818	368	54	17	1257	-919	338









MBR0065 Page 1 of 1 10/3/2019 3:09:24PM